



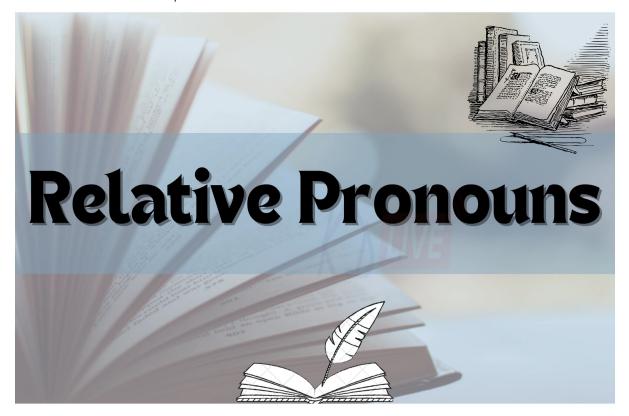






Relative Pronouns - A Comprehensive Guide

Relative Pronouns connect ideas and make sentences flow better. A relative pronoun is a pronoun such as 'who', 'that', or 'which' that connects the parts of a sentence. These words are used to link different parts of a sentence to each other. Let's explore more about relative pronouns in this blog. From learning about their types, to understanding their usage, we will cover all essentials topics here.



[Source:KD Live]

So, let's begin by knowing what relative pronouns are.

What is a Relative Pronoun?

Relative pronouns act as bridges, **connecting dependent clauses to main clauses.** They provide details about the subject in the main clause. They link an independent clause to a relative clause, functioning like **adjectives**. Therefore, the clauses they create are also known as **adjective clauses**.

What are Clauses?

Clauses are groups of words that contain a subject and a predicate. They are the building blocks of sentences, allowing us to convey more complex ideas. There are two main types of clauses:

Follow us on



Address: 1997, Mukherjee Nagar, 110009 Email: online@kdcampus.org

Call: +91 95551 08888













Relative Pronouns - A Comprehensive Guide

1. Independent Clauses:

- An independent clause, also known as a **main clause**, is a group of words that can stand alone as a complete sentence. It expresses a complete thought and includes a subject and a predicate.
- Example: "The sun was shining brightly."

2. Dependent Clauses:

- A dependent clause, also called a **subordinate or relative clause**, is a group of words that cannot stand alone as a complete sentence. It relies on an independent clause to form a complete thought.
- Example: "Although the sun was shining brightly, it was a cold day."

Knowing about clauses is necessary for understanding relative pronouns. Clauses allow us to express ideas and relationships between different parts of a sentence.

Functions of Relative Pronouns

- 1. **Adding Information:** Relative pronouns provide more information about the noun or the pronoun in the sentence, for example, "I found the pen that I lost yesterday."
- 2. **Defining or Non-defining:** "The girl who won the award is my sister." (Defining) vs. "My sister, who won the award, is very talented." (Non-defining)
- 3. **Possession:** Relative pronouns talk about ownership or to whom does the subject belong, for example, "She found a cat whose tail was fluffy."

Different Relative Pronouns

Relative pronouns help link information in a sentence, providing additional details and creating more complex and informative sentences.



2







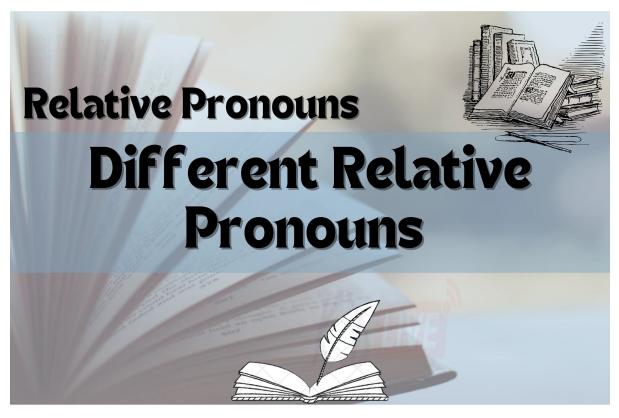








Relative Pronouns - A Comprehensive Guide



[Source:KD Live]

· Who/Whom: Used for people.

Use: Introduces a relative clause providing more information about a person.

Examples: "The person **who/whom** I met yesterday is my new neighbor."

That/Which: Used for things or animals.

Use: Introduces a relative clause providing more information about a thing or animal.

Example: "The book **that/which** is on the table belongs to me."

Whose: Indicates possession.

Use: Introduces a relative clause indicating ownership or possession.

Example: "The girl whose bag was lost needs help finding it."

· Where: Relates to a place.

Use: Introduces a relative clause specifying the place associated with the main clause.

Follow us on



3

Address: 1997, Mukherjee Nagar, 110009 Email: online@kdcampus.org Call: +91 95551 08888 Download the App

GET IT ON

Google Play











Relative Pronouns - A Comprehensive Guide

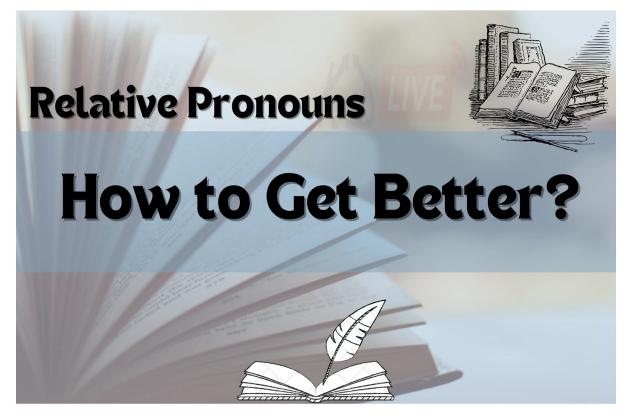
Example: "The house where I grew up holds many childhood memories."

Relative Pronouns Examples

- 1. Defining Clause: "I have a friend who speaks five languages."
- 2. Non-defining Clause: "My laptop, which I bought last year, is now outdated."
- 3. Possession: "She showed me a photograph whose colors were vivid."

Relative Pronouns: How to Get Better?

Learning relative pronouns can be made easier with these helpful tips.



[Source:KD Live]





Address: 1997, Mukherjee Nagar, 110009 Email: online@kdcampus.org Call: +91 95551 08888













Relative Pronouns - A Comprehensive Guide

- 1. **Understand Their Purpose:** Recognize that relative pronouns are used to connect clauses and provide additional information about a noun. They act as bridges between different parts of a sentence.
- 2. **Identify Types of Relative Pronouns:** Familiarize yourself with common relative pronouns like "who," "whom," "that," "which," "whose," and "where." Understand when to use each of them based on whether they refer to people, things, possession, or place.
- 3. **Practice Sentence Construction:** Create sentences that use relative pronouns. Practice can help reinforce the usage and structure of relative clauses.
- 4. Seek Examples: Look for examples in grammar guides, online resources, or language learning platforms.

While learning relative pronouns, we got to know about their usage, types and examples. The tips we talked about are like a guide to understand and use these special words. In our blog, we have covered all essentials topics from learning about their types, to understanding their usage. Remember, consistency and practice can provide you positive results, no matter if you wish academic success or want to improve your language skills.

As we conclude this exploration, we invite you to share your thoughts and experiences with relative pronouns in the comments below. Your reviews are valuable to our language-learning community. For more informative content, visit KD Live and continue your journey of language exploration.

